SUNREEF 60 LOFT FINELINE



SUNREEF 60 LOFT FINELINE

Sunreef 60 FINE LINE, launched mid 2015, is one of the best Sunreef 60's available for sale, fully equipped for comfortable sailing and living at sea. Fineline is galley down version with 4 cabins: two VIP cabins with king size beds, a guest cabin with a single and finally an exclusive owners' suite with a luxury en-suite washroom and king size bed at starboard. Layout also includes 2 crew cabins at the forepeak.

General Information:

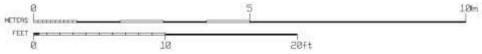
Builder: Sunreef Yachts Year: 2015 Flag: Cayman Islands Material: GRP Category: CE Cat. A, MCA Cat. 2

Lenght overall - 18,3 m / 60' Waterline length: 18.16 m 59.6' Breadth overall: 9,20 m 30.2' Lightship displacement : 33 T / 72750 lbs Draft minimum: 1.65 m / 5.41' Air draft: 28 m 92'

Fully battened main sail: 120 m² Genoa: 70 m² Gennaker: 145 m² Solent: 35 m² Main engines: Yanmar 2 x 110 HP Fuel capacity: 2 x 900 l

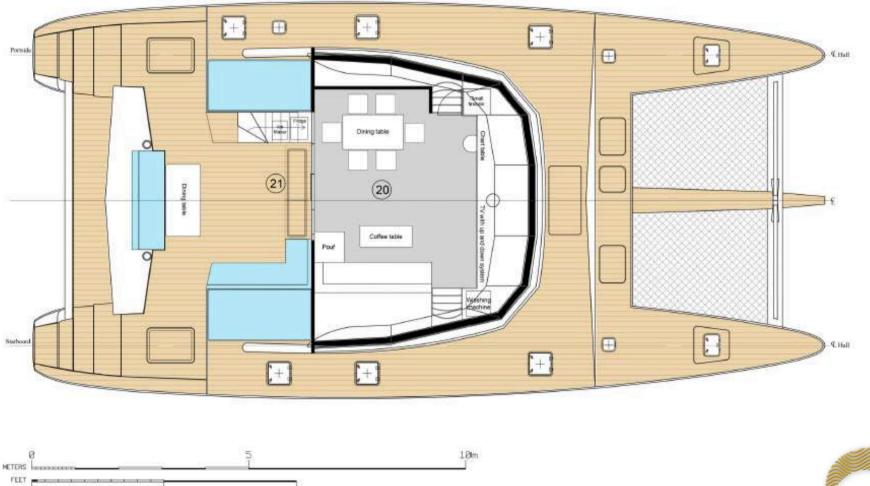












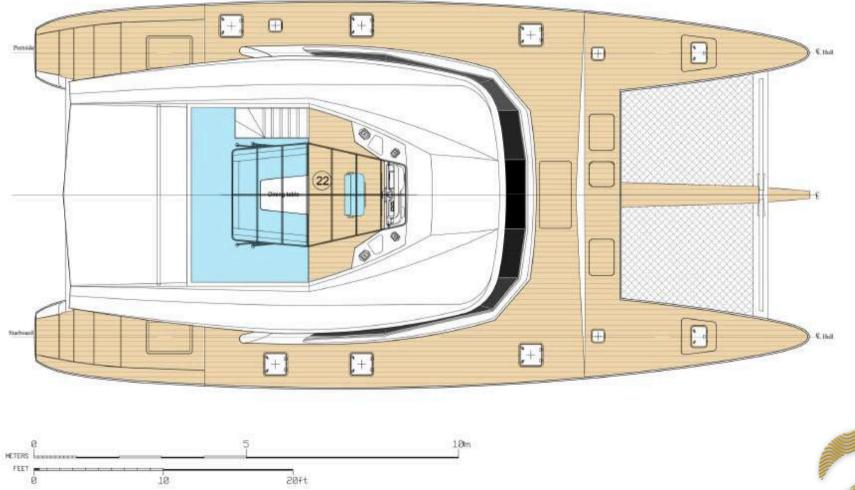
10

ø

20ft







10

20ft



RIGGING / DECK GEAR

MECHANICS

- Hulls, deck, flybridge and all structural bulkheads constructed of glass/ vinyl ester and polyester sandwich laminate
- Carbon mast with incorporated LEDs and carbon boom (Park avenue white finish) with lazy jack bag
- Lazy jacks
- Plastic protections on the shrouds
- Fully battened square Hydranet main sail
- Genoa double pleated made of Dacron 1st choice
- Complete gear for Gennaker
- Bow pulpit
- Port lights
- 1 swim ladder on the skirt
- 2 manual secondary winches for controls + covers
- 2 electric primary winches for sheets + covers
- Blocks and jammers
- Deck light
- Hatch at the top of the stairway between cockpit and flybridge
- \bullet Electric lifting system for the ding hy with extendable arms and remote controller- lenght 3,8 m
- Solent
- Gennaker polyester (Geniker)
- Bimini windshield (SS bimini with surface for walking on it from SS)
- Hydraulic gangway (Hydraoulic Passarel same as 70C14)
- Electric furling system for Solent
- Electric furling system for Genoa
- Electric furling system for Gennaker
- Furling boom system 25-8 ROMAR B.V.

- 2 electric bow thrusters
- 2 complete engines 110 HP (Yanmar) with direct duplex F51 steel shafts
- EWOL propeller set
- 2 fuel tanks of 900L each
- 1 engine speed control (at the helm station on the flybridge)
- 1 additional speed control (at the internal navigation station)
- 1 transfer fuel pump between tanks
- Lights in the engine room
- Automatic fire extinguishing system in engine rooms
- Fuel filter with water separator in engine and generator fuel delivery line
- Fuel estimation
- Rudders constructed of a moulded sandwich lamination glass/ vinylester
- Hydraulic steering system

NAVIGATION

- Compass (size 135mm)
- Chronometer and barometer
- Raymarine gS-series
- 2 pcs 12,1" displays
- radar 4kW 18" HD
- autopilot with gyrocompass and 2 pilot control heads
- 4 universal displays for speed, depth and wind display
- VHF with DSC function (dual station)
- Yacht controller (remote controller for engines, windlass and bow thrusters) Pocket for remote controller
- Raymarine AIS 650 transciever



GENERAL COMFORT ON BOARD

- Bimini on the flybridge (inox) with lights and with walking surface
- Bimini windshield
- Cockpit, skirts, flybridge and deck floor covered with teak + Flush hatches
- All upholstery and cushions made of synthetic fabric, floor.
- All teak floor instead of standard Quickstep type floor
- Manual stainless steel sliding entrance door Trend Marine
- •Air -Conditioning installation in the saloon, cabins, and owner bathroom
- selected to specific yacht layout and predicted to SUBTROPICAL (temp.up to
- +35C, humidity 60%) 55 000 BTU Made by Webasto. Heating (reverse cycle) Satellite TV antenna KVH-Track Vision M7/TV6
- works when the temperature of the sea water is greater than 5° C (can be heat up
- to 29°C). Additional air conditioning system in fore peak.
- Manually concealed skyscreen on hatches with mosquito net storage in each refrigerator forpeaks
- Ice maker and fridge in cockpit
- Bathroom equipment (per bathroom); 1 towel rail, 2 hangers, 1 toilet brush, toilet paper holder
- 2 fitted forepeaks (fitted forpeak includes: bunk bed, toilet, shower)
- All railing made of Solid Stainless Steel
- Ventilator set in each cabin, in the galley
- Back cushions on flybridge and in cockpit
- Stainless steel bimini with composite hardtop
- Hull Colour white with blue lines
- Antifouling (Micron Extra)

HI-FI AND APPLIANCES:

- Widescreen LCD TV 50" in the saloon + Elevator
- Bose home cinema system:
- salon: 5 speakers, subwoofer, bluray
- cockpit: 2 waterproof speakers
- flybridge: 2 waterproof speakers
- Terrestrial TV antenna
- TV master cabin
- Siemens galley appliances package:
- 2x freezer
- dishwasher
- domino stove
- microwave
- washing machine and separate dryer
- electric oven
- cooker hood

INTERIOR DESIGN

Walnut Canaletto veneer with black gloss laminate



ELECTRICAL & LIGHTS SYSTEMS

AC-230V 50Hz 1PH: Main switchboard with panel extension (semi-automatic change over shore-generators), 2 chargers (24V/80A), Inverter (24V/5000W 230VAC 50Hz), 2x Sockets (230 V) in cabins, saloon and galley, 2 shore power inlet (50 A), shore power cord (2 x 20m 3-cond), Wiring (special marine quality)
DC-24V: Main switchboard, battery monitor, 10 AGM house batteries (24V/1000Ah), starting batteries, DC distribution, wiring (special marine quality) Domotic system for lights, controls, DC system, incl. dimmers for ceiling lights
Generator Onan Cummins 19kW 230V 50 Hz

- 2 alternators 24V/110A
- Lights with LED lamps
- Exterior lighting (LEDs, deck search light, lights on flybridge)
- Lightning Protection
- 8 underwater lights LED THX301 (Blue)
- 10 extra sockets (230V)

PLUMBING

- Fresh water : 1 x 800L equipped with level indicators, 1 x Pressurized pump , 2 water heaters of 80 L each
- Black water : 2 x 220L tanks discharge system equipped with 3 way valves (discharge in the sea or holding tanks)
- 2 x150L grey water tanks with electric pumps of additional extraction and piping installation 2 fresh water pressurized outlets in the cockpit and in front chain locker
- Hose reel with 5m hose and spray nozzle in the front chain locker
- 6 electrical bilge pumps
- 2 manual bilge pumps
- Rain shower in the cockpit
- Watermaker of output 220 l/h with remote touch screen on the helm station (230V AC) Sea Recovery Aquamatic 1400-2

SAFETY EQUIPMENT

- Complete safety equipment including life rafts SOLAS B pack for 12 persons
- Adaptation to commercial requirements (Red Ensign)
- MCA category 2 certification (includes: EPIRB, Navtex, 2 portable VHF GMDSS SAILOR SP3520, Fire Detection System, Fire- fighting system, Thermal Protective Aid, Rescue sling, Offshore Medkit, Drift anchor (drogue), Towing line, NUC lights, Supplementary sails (storm jib)
- 4 cameras raymarine

MOORINGS & TOOLS

- Windlass 2500 W
- Chain 80 m (diameter 13mm DIN)
- Anchor model UA 80 Additonal anchor 20 kg
- 4 Capstans for mooring Mooring kit (8 fenders + 4 ball fenders + covers for all)

TENDER

• Sportjet 520 2015 Electro Blue










































Swell Yachting

www.swellyachting.com

Golan Levi golan@swellyachting.com T: +442081441113 T: +972543000933

Anna Nowotarska anna@swellyachting.com +48514222349